


TANGENT-DOWN[™] Custom Downlight Contours



Luminance: Tangent-Down Surface Mounted Project: Comcast Headquarters • Philadelphia, PA Lighting Design: Tillotson Design Associates Architect: Gensler



Tangent Down[™] custom lighting contours from VoksLyte[™]

Our stunning sculptural luminaires can be furnished in almost any shape or configuration that the designer desires: curves of any radius, rectilinear shapes, curvilinear shapes, free-form shapes, ellipses & ellipsoids, curvatures in plan and in elevation...The list goes on. VoksLyteTM has no standard geometries, as we manufacture the exact shapes for which the architecture, and the lighting design requires.

Light engines are high efficiency, high CRI (90+) LEDs, and can be furnished in Kelvin temperatures from 2700°K to 4000°K. RGBW and variable White are also available.



$\textbf{TANGENT-Down}^{\texttt{M}} \text{ Custom Downlight Contours}$

- High quality heavy aluminum construction
- Highly light-transmissive translucent acrylic lens
- Available as a hanging pendant, recessed mounted or surface mounted
- An infinite variety of circular, elliptical, rectilinear or curvilinear shapes
- Sections join together seamlessly with no light leakage
- Manufactured to exacting dimensional tolerances
- Long-life tightly binned Luminus LEDs (90+ CRI)
- Dimmable 0-10 constant-current drivers are integral to the luminaire
- Constant-voltage remote drivers are dimmable via 0-10 control
- Can be painted in almost any commercially available powder coat color
- Contractor-friendly replaceable LED boards and drivers
- Available in RGBW (DMX control) and variable white (please contact the factory)
- UL dry and damp location listed
- Chicago Plenum approved for recessed mounting (CVMO driver version only)
- Made in the USA



Dimensional Design Information

The tangent system is composed of multiple segments which seamlessly join together. A multi-segment luminaire has no maximum length.

Typical segment length: Minimum continuous radius: Minimum corner radius: Maximum radius: 60 to 72 inches 12-inch outside radius 6-inch outside radius Infinite

Electrical Information

Input voltage: 120-277 (integral 0-10 volt dimmable drivers)

120-277 (remotely located 0-10 or DMX dimmable drivers)Standard-Output Watts (constant current, integral driver):6 watts per footHigh-Output Watts (constant current, integral driver):9 watts per footMid-Output Remote driver Watts (constant voltage):8 watts per footDMX controlled RGBW (constant voltage, remote driver):6 watts per foot

Dimming Information

Integral 0-10 constant current drivers will dim to 5% or less Remote 0-10 constant voltage drivers and DMX drivers will dim to 1%

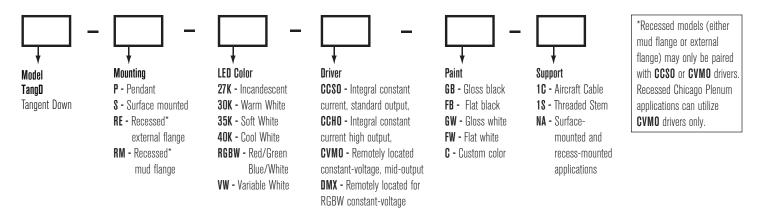
White LED Kelvin Temperatures

Please Note: These values are delivered lumens and delivered efficacies (lumens and efficacies measured directly at the LED surface are far higher).

CC— Constant Current and CV— Constant Voltage		CCSO		CCHO		CVMO		
		Integral CC, Standard-Output		Integral CC Driver, High-Output		Remote CV Driver, Mid-Output		
Cat. No. 27K 30K 35K 40K	Warm White	2700°K 3000°K 3500°K 4000°K	Lumens/ft. 357 376 395 414	Efficacy 64 Lumens/watt 66 Lumens/watt 71 Lumens/watt 74 Lumens/watt	Lumens/ft. 552 581 610 639	Efficacy 65 Lumens/watt 66 Lumens/watt 72 Lumens/watt 75 Lumens/watt	Lumens/ft. 430 453 476 498	Efficacy 60 Lumens/watt 62 Lumens/watt 66 Lumens/watt 69 Lumens/watt

A word about how to order...

Tangent is essentially a very simple product that can be made to do very complex things. We however, feel strongly that the ordering process shouldn't be complex. We don't have complicated families of fixed curvatures from which to choose, which makes the specifier's job infinitely easier. Just draw your shape(s) on the reflected ceiling plan, create your catalog number, and let VoksLyte do the rest.

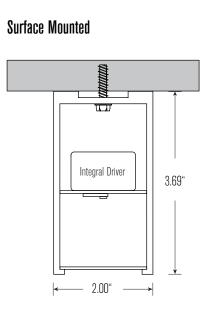


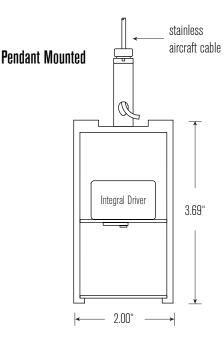
Specifications are subject to change at manufacturer's discretion.

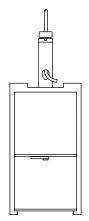


$\textbf{TANGENT-Down}^{\texttt{M}} \hspace{0.1 cm} \textbf{Custom Downlight Contours}$

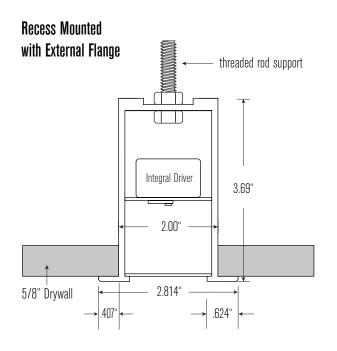
Mounting Options

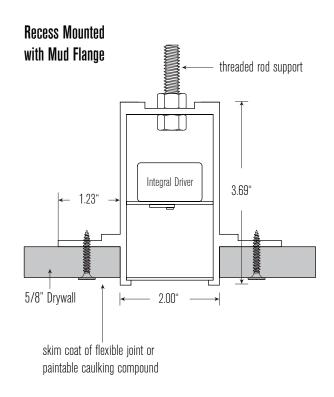






Please note: Profiles are shown with the constant current integral driver option. Luminaires using the constant-voltage remote-driver or DMX option will be identical in every dimension, but will not contain an integral driver.







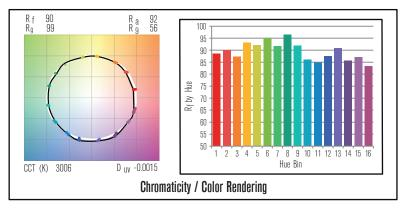
TANGENT-DOWN[™] Custom Downlight Contours

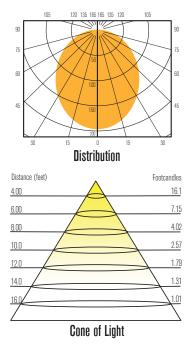
IES files and full photometric reports are available for download on the VoksLyte website: www.VoksLyte.com/photometry/

Photometric Information

Use the following multiplication factors for these color temperatures:

- 27K Incandescent 2700°K: multiply by 0.95
- **30K** Warm White 3000°K: multiply by 1
- **35K** Soft White 3500°K: multiply by 1.05
- 40K Cool White 4000°K: multiply by 1.1





Capabilities & Design Guidelines

As a custom manufacturer using standardized profiles, VoksLyte is able to create almost any shape imaginable. Tangent Down can be provided in radii as small as 6-inches (outside radius) or as large as 1000-feet...and beyond. We can seamlessly intersect fixture shapes. We can provide custom miters on any corner or end piece, and we can curve our luminaires in elevation as well as curving them in plan. We however, cannot curve Tangent Down in both plan and elevation at the same time. If your design idea is not covered within the confines of our catalog or website, please feel free to contact the factory for assistance...we are always willing to assist you in making something new or novel.



Tangent Down with 6-inch outer radii and seamless intersections



Tangent Down with curvatures in elevation, transitioning to curvatures in plan



Tangent Down with custom curvatures in plan, terminating in custom mitred ends, which compliment the intersecting radii



Tangent Down with custom curvatures in plan and gloss red powdercoat finish

Specifications

Luminaire - Extruded aluminum in baked powder coated finish as specified. Fabricated to curvatures and/or lengths specified. LED Light Engine - Luminus[™] 2700°K, 3000°K, 3500°K, 4000°K or LumiLeds[™] RGBW Integral Driver - Constant current class 2 UL-8750 0-10 dimmable. Sound rated A - Complies with FCC 47 CFR Part 15. Remote Driver - Constant voltage class 2 UL-Listed. 0-10 and DMX dimmable, Sound rated A - Complies with FCC 47 CFR Part 15. Lens - High light transmission translucent acrylic.